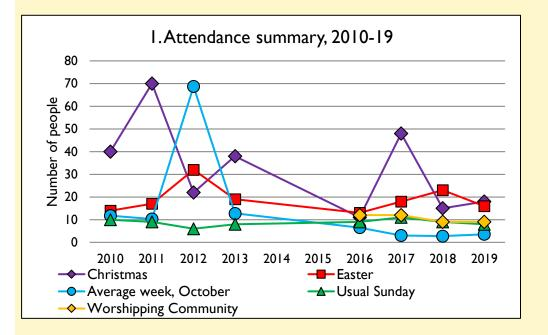
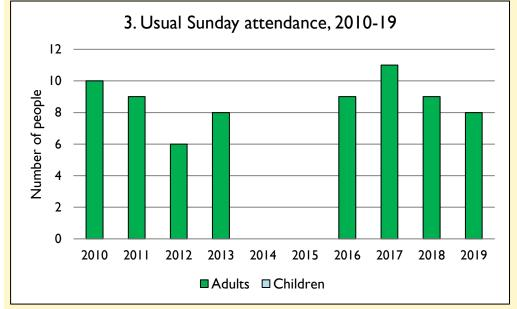
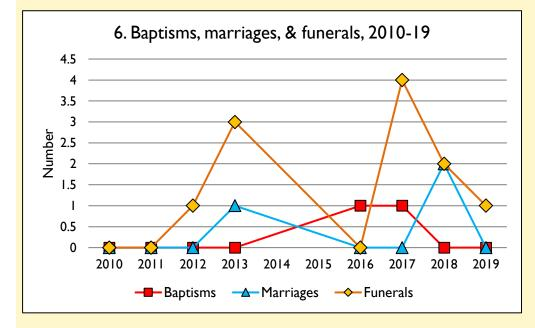
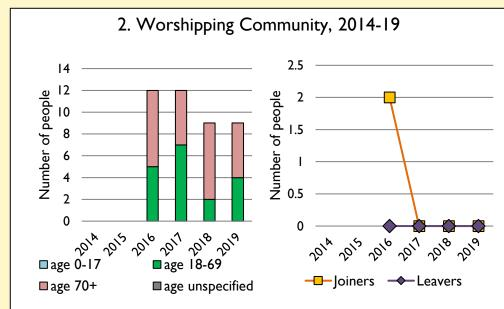
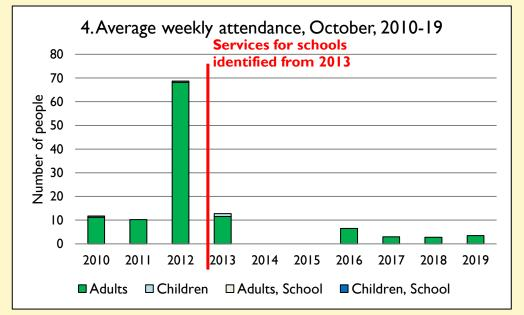
## Dashboard for the parish of Cretingham: St Peter in the Deanery of LOES

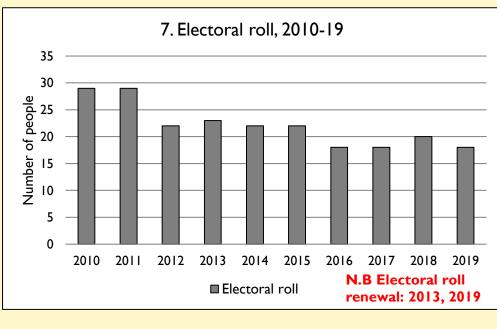












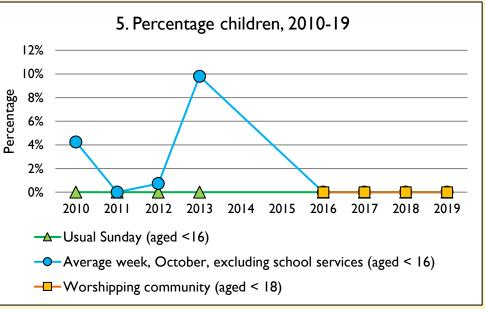


Variations in attendance from year to year may be the result of changes in the number of churches that submitted returns, or changes in parish/benefice structure. Number of churches included in returns: 2010 1; 2011 1; 2012 1; 2013 1; 2014 0; 2015 0; 2016 1; 2017 1; 2018 1; 2019 1. Produced by the Research and Statistics Unit, Church House, Great Smith Street, London SWIP 3AZ. Date of production: 23/9/20. Every effort has been made to ensure that data are reliable. We would be pleased to be notified of any significant errors or omissions by email to statistics.unit@churchofengland.org



Parish deprivation rank (IMD, 2019): 7057 (1=most deprived parish in the Church of England, 12,382=least deprived)

For more detailed census & deprivation info: see http://arcg.is/IRaS4CS https://www.churchofengland.org/researchandstats and http://www2.cuf.org.uk/poverty-england/poverty-map Number of churches in parish (2020): I Parish code: 330439



Attendance statistics: taken from annual Statistics for Mission returns. Average weekly attendance: attendance at Sunday and midweek church services & fresh expressions in October; Figs 1 & 5 do not include attendance at services for schools. Easter: Easter Eve & Easter Day; Christmas: Christmas Eve & Christmas Day. Baptisms: all baptisms & thanksgivings.

For more information, see: Follow us on Twitter: @cofestats

## Parish census and deprivation summary

Farish population (2018). 208			
	Parish	Diocese	National
% aged 0-17	16%	21%	21%
% aged 18-44	21%	33%	37%
% aged 45-64	37%	27%	25%
% aged 65 & over	26%	20%	۱6%
% Christian	66%	61%	59%
% non-Christian religion	۱%	2%	<b>9</b> %

Parish population (2018): 208

This dashboard contains figures as submitted by churches currently in the parish

Marriages: marriages and services of prayer & dedication after civil marriages.

Funerals: those held in church & at crematoria/cemeteries.

Worshipping Community information has been collected from 2012 onwards.

**Census data:** taken from the 2011 national Census and the 2018 population update. Deprivation statistics: IMD taken from the English Indices of Deprivation, published by the Ministry of Housing, Communities & Local Government, Sept 2019.

The above statistics have been mapped onto parish boundaries so are approximations.

https://www.churchofengland.org/researchandstats

THE CHURCH OF ENGLAND **Research and Statistics**